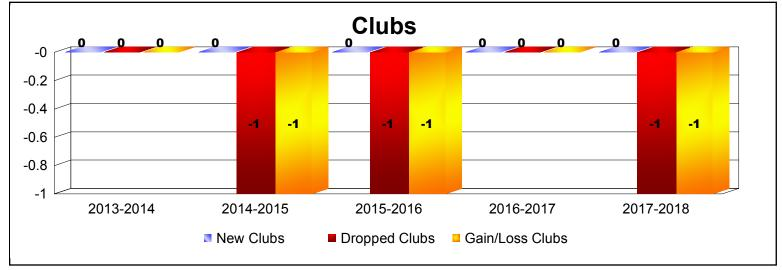
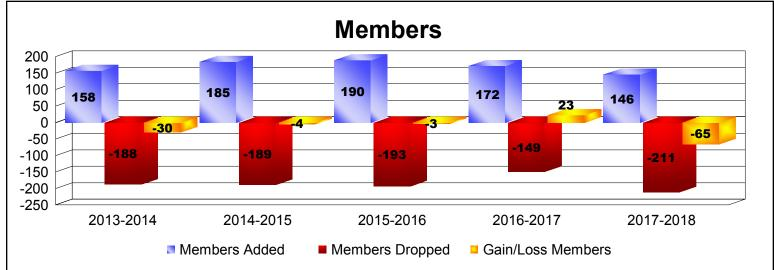
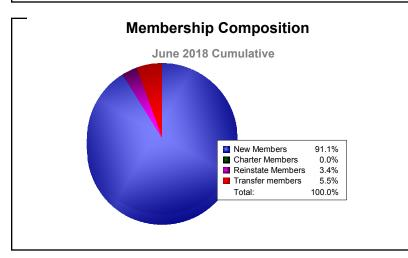
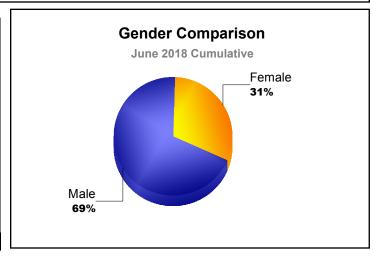
District 27 E1 As of June 2018 Cumulative

Year	New Clubs	Dropped Clubs	Gain/ Loss Clubs	New Members	Charter Members	Reinstate Members	Transfer Members	Total Member Added	Total Members Dropped	Gain/ Loss Members
2013-2014	0	0	0	142	0	11	5	158	-188	-30
2014-2015	0	-1	-1	165	1	9	10	185	-189	-4
2015-2016	0	-1	-1	172	2	6	10	190	-193	-3
2016-2017	0	0	0	163	0	5	4	172	-149	23
2017-2018	0	-1	-1	133	0	5	8	146	-211	-65
Average	0	-1	-1	155	1	7	7	170	-186	-16









MBR0065 Page 1 of 1 8/27/2018 9:21:27AM